
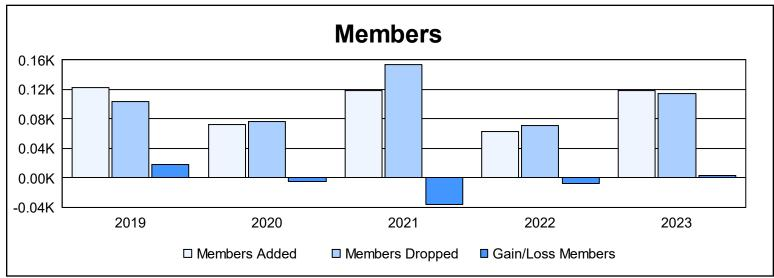
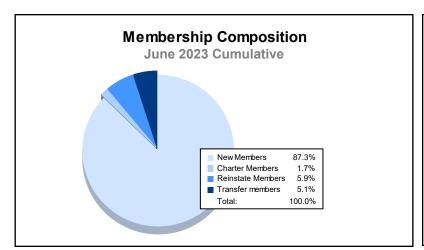
District 112 A

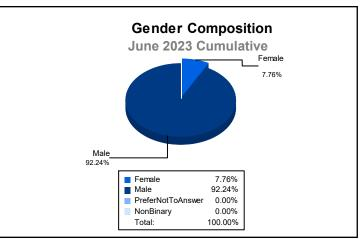
As of June 2023 Cumulative

Year	New Clubs	Dropped Clubs	Gain/ Loss Clubs	New Members	Charter Members	Reinstate Members	Transfer Members	Total Member Added	Total Members Dropped	Gain/ Loss Members
2018-2019	1	0	1	90	26	2	4	122	104	18
2019-2020	0	0	0	70	1	0	1	72	77	-5
2020-2021	0	0	0	30	10	78	0	118	154	-36
2021-2022	0	0	0	62	0	0	1	63	71	-8
2022-2023	0	1	-1	103	2	7	6	118	115	3
Average	0	0	0	71	8	17	2	99	104	-6









MBR0065 Page 2 of 2 10/6/2023 2:51:57PM